When being good just isn't enough: reforming HCBS programs to better support caregivers





2023 Home and Community-Based Services Conference



Reforming HCBS Programs to Better Support Caregivers

HCBS Conference 2023

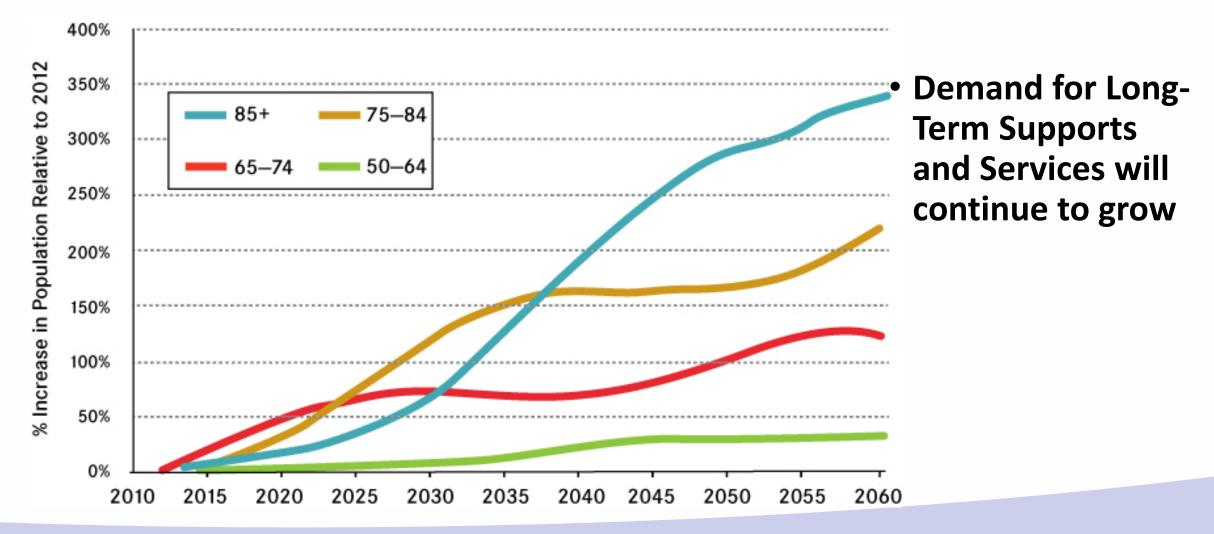
Presenter:

Bea Rector, Assistant Secretary Aging and Long-Term Support Administration



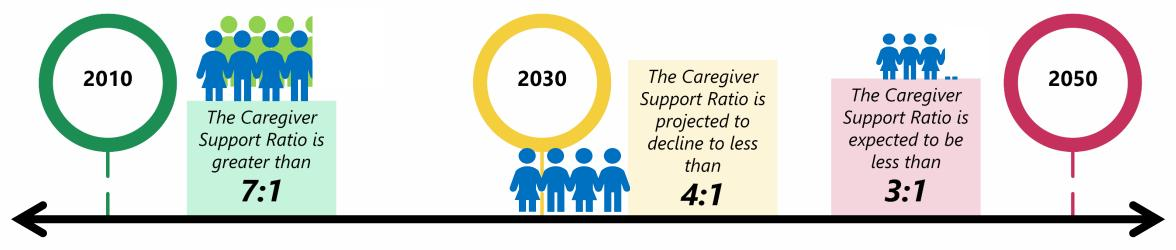
Transforming lives

Aging Demographics Force Continual Innovations



Demographic Shifts in Caregiver Ratios

Sharp declines in support for everyone during high-risk years of ages 80+



CRISIS: Rising demand and shrinking families to provide LTSS

POLICY ACTION: Call for new solutions to the financing and delivery of LTSS and family support

The Path to Medicaid is Common & Predictable

Average Senior Retirement Savings: \$148 k; Average Life Cost of LTSS: \$260 k

When Family Caregivers and Financial Resources are exhausted, Medicaid becomes a safety net.

Long Term Services and Support Medical

Unpaid Caregivers Shoulder the Burden

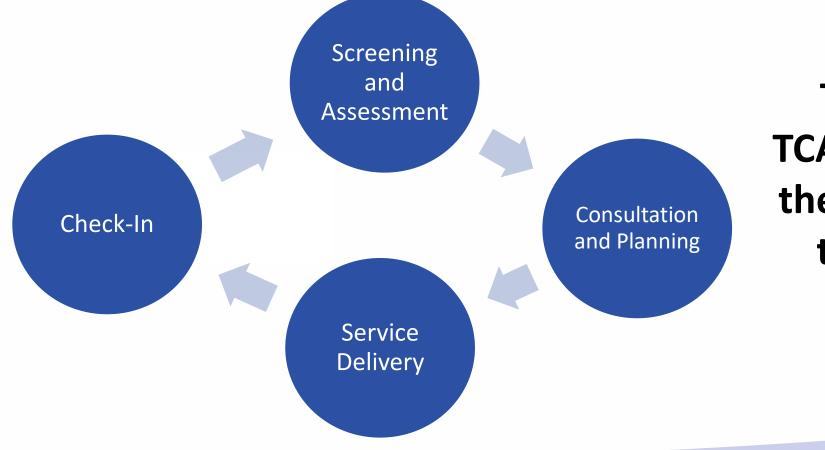
The work of There are over **Caregivers** may these unpaid burn out, 850,000 unpaid caregivers is caregivers in increasing the valued at \$10.6 Washington need for paid billion per year. workers State.

Washington's history of supporting <u>unpaid</u> family caregivers:



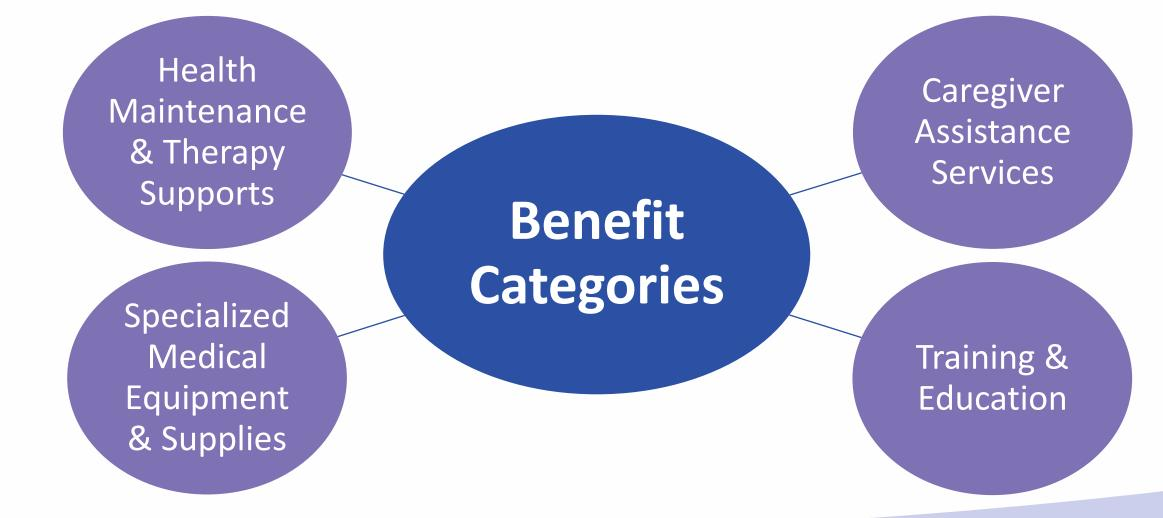
Caregiver Evidence-Based Assessment: T-CARE

Tailored Caregiver Assessment and Referral



The model for TCARE is to provide the right service at the right time.

1115 Medicaid Alternative Care Benefits



Positive Outcomes for Family Caregivers

Over a 6-month period, caregivers who receive ongoing support show statistically significant improvements in:

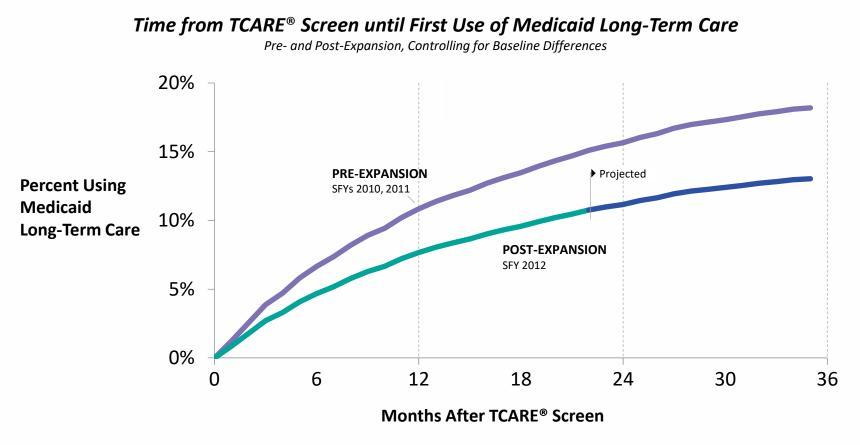
- Stress burden
- Relationship burden
- Objective burden
- Depression
- Comfort with caregiving role

Spousal caregivers also show a decreased "intention to place."

84%

of caregivers show significant improvements on key outcomes

Family Caregiver Support Outcomes



Source: Bridge Lavelle, PhD; David Mancuso, PhD; Alice Huber, PhD, Barbara E.M. Felver, MES, MPA; DSHS Research and Data Analysis, April 2014.

Family Caregiver Support Services are an Economic Tool

To provide greater access to LTSS without waitlists or service reductions



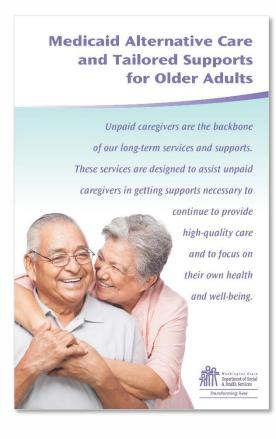
Caregiver Outreach





Outreach Materials

Brochures



Rack Cards



Posters



Paid Family Caregivers Supporting Client Autonomy

- Washington has paid family members to provide personal care since 1981
- Training and Certification is offered in 13 languages
- Paid family members are entitled to the same pay and benefits as other workers



Dementia Support for Caregivers

Resources and Information for Caregivers

Publication

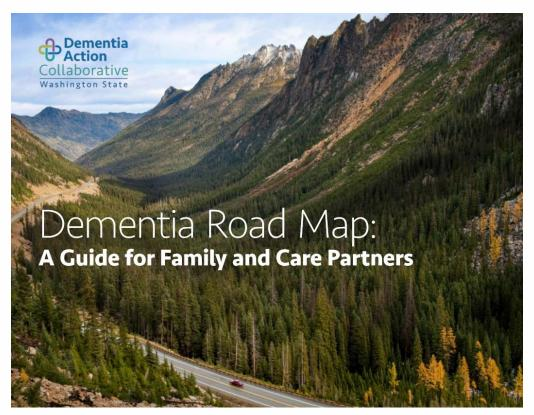
Dementia Roadmap:

A Guide for Family and Care Partners

Support throu

ntia:

- Wondering
- Mild Cognit
- Early-Stage Dementia
- Mid-Stage Dementia
- Late-Stage Dementia



Link: Dementia Road Map: A Guide for Family and Care Partners

Paid Family and Medical Leave





Provides up to 12 weeks of paid leave per year to care for family member with serious health condition.

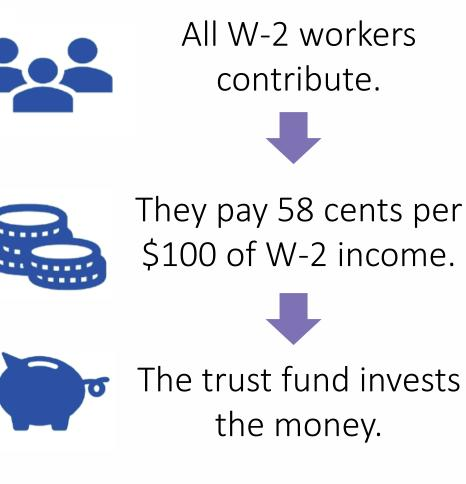


May care for spouses, partners, grandparents, parents, siblings, children and grandchildren.



Receive up to 90% of weekly pay, maximum of \$1,000 per week.

Long-Term Care Trust Act



- Each person who is eligible to receive the benefit can access services and supports costing up to \$36,500.
- The value of this benefit will increase over time.

Transforming Lives

Thank You!

Bea Rector

bea-alise.rector@dshs.wa.gov

(360) 725-2311



Transforming lives

DEPARTMENT OF HUMAN SERVICES

HCBS Caregiver Reform Research Project

Miriam Hirman, MA, MSW HCBS Reform Coordinator MN Department of Human Services

Susan McGeehan, MGS, LSW Associate Principal Health Management Associates

MN Department of Human Services | mn.gov/dhs

Project purpose

- 1. Understand Minnesota's home and community-based service (HCBS) programs that support older adults and the family and friends who provide care.
- 2. Review how Minnesota's HCBS programs align with national best practices.
- 3. Develop recommendations to strengthen how Minnesota's HCBS programs support caregivers.

About project

- Partnered with Health Management Associates
- Research conducted September 2022 June 2023.
- Funded through American Rescue Plan enhanced FMAP funds.

Programs Researched

Program	Authority	Administration	People (SFY21)
Elderly Waiver (EW)	Medicaid 1915	MN DHS & Lead Agencies: primarily Managed Care	28,180
Alternative Care Program (AC)	Medicaid 1115	MN DHS & Lead Agencies: primarily counties and Tribal Nations	2,655
Older Americans Act (OAA)*	Older Americans Act (Title III)	MN Board on Aging & Area Agencies on Aging	19,252

Goal of the Study

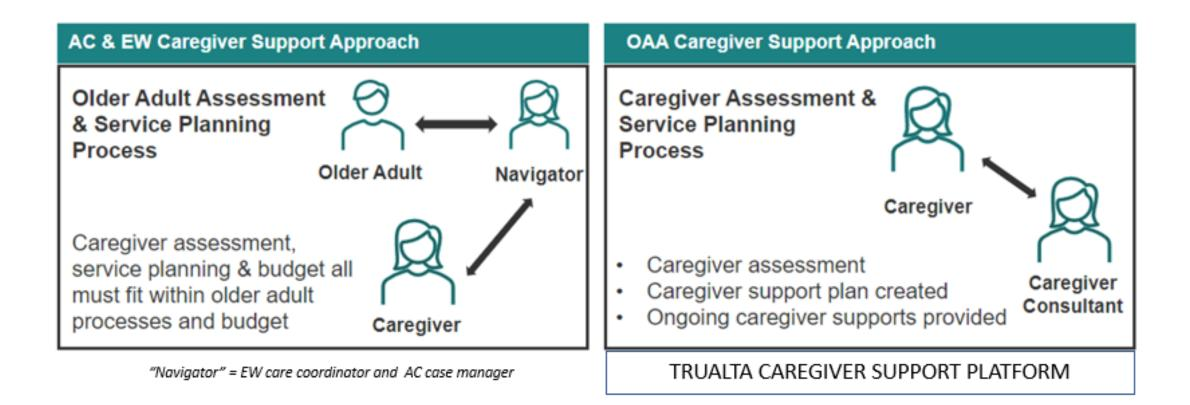
- A primary focus of the study was to look across the three largest HCBS and caregiver support programs in place to identify opportunities for alignment.
- Minnesota offers many best practices; the goal was to identify those and build on existing successes across the three programs in scope.

National Best Practices Research

HMA's research targeted three overarching areas to analyze best practices:

- 1. Increasing family caregiver awareness, identification and engagement (e.g., public awareness campaigns, interface with healthcare).
- 2. Family caregiver screening/assessment and risk stratification (e.g., health, values, resources).
- 3. Measurement-based caregiver support services (e.g., education, skills training, emotional/logistical support and measuring outcomes).

How Caregiver are Supported: EW/AC vs. OAA



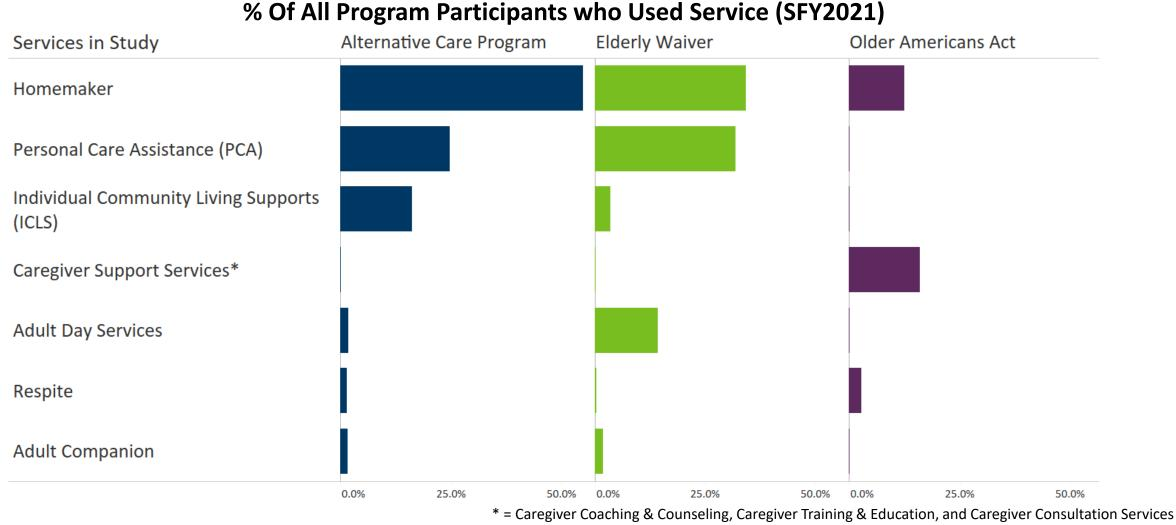
Key Services Researched

Research focused on a limited set of services provided across that programs that directly support or are commonly accessed 'wrap-around' services for older adults with caregivers.

Service	Elderly Waiver/Alternative Care Program	Older Americans Act Program
Adult Companion Services	X	X
Caregiver Support Services*	X	X
Homemaker	X	X
Respite	X	X
Adult Day Services	X	Not available
Individual Community Living Supports (ICLS)	X	Not available
Personal Care Assistance (PCA)	X	Not available

*Caregiver Support Services = Caregiver Coaching & Counseling, Caregiver Training & Education, and Caregiver Consultation Services

Service Utilization Across Programs



MN Department of Human Services | mn.gov/dhs

8/18/2023

28

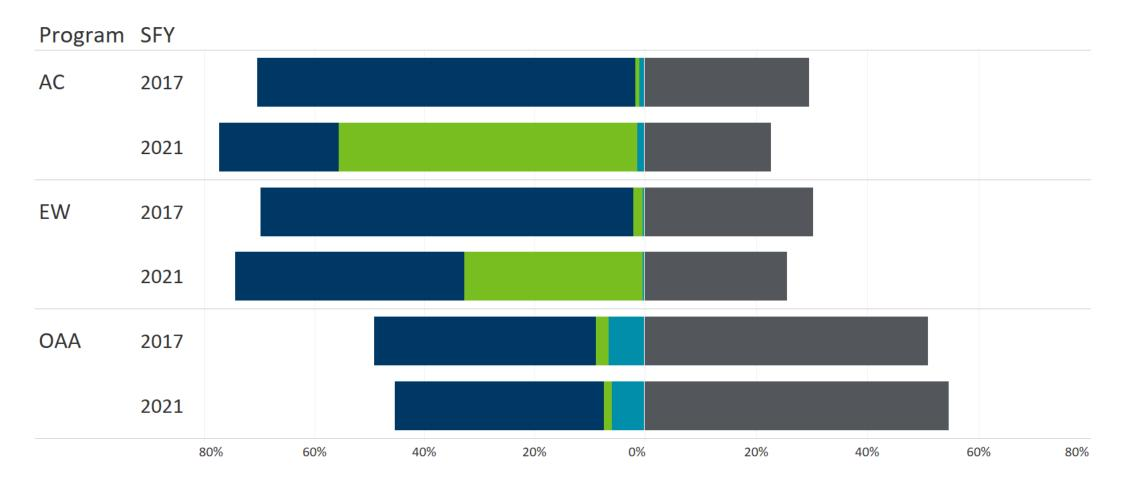
Project Definitions: Caregivers

To better understand the experience of caregivers across programs, definitions were developed to allow researchers to identify people with or presumed to have caregivers.

Component	Supported Caregiver	Identified Caregiver	Presumed Caregiver	No Caregiver
Caregiver support services or respite received	Present	Missing	Missing	Missing
Caregiver identified in record	N/A	Present	Missing	Missing
 Record indicates: 1. Spouse 2. Living with family or friend 3. Family or friend involved in service planning or in service plan 	N/A	N/A	Present	Missing

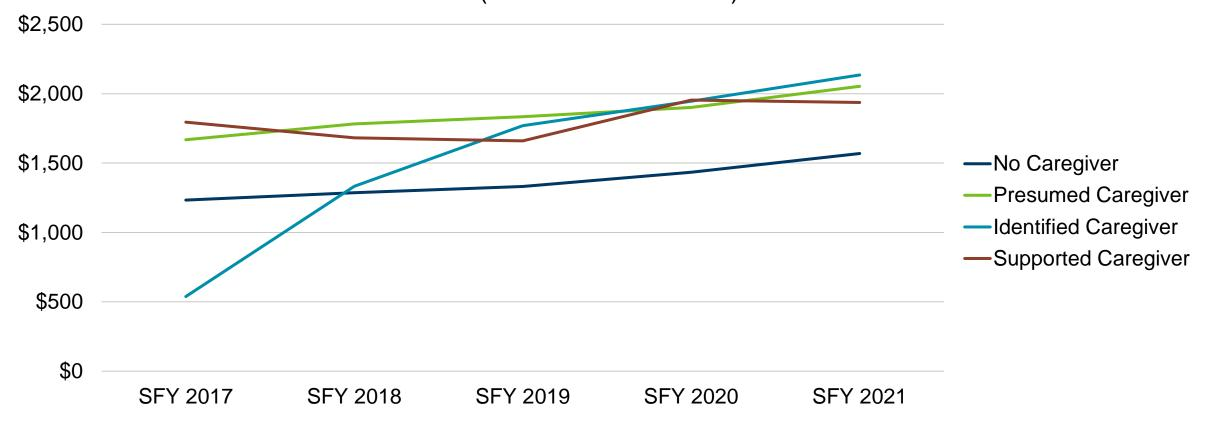
% of People with Caregivers Identified SFY2017 vs. SFY2021

PRESUMED CAREGIVER | IDENTIFIED CAREGIVER | SUPPORTED CAREGIVER | NO CAREGIVER



Service Utilization by Caregiver Category Elderly Waiver

Per-Member Per-Month HCBS Spending for EW by Caregiver Category (SFY2017 – SFY2021)



Provider Network Analysis

For services in scope

Provider network important as providers are the backbone of increasing service access/utilization and reforming delivery models.

Availability

- While smaller in number, a greater proportion of OAA providers actively support people through the services they are contracted.
- Data indicates geographic areas where providers are and aren't providing services varies by program. OAA is more rural and EW/AC is more metro.
- Many providers are contracted or enrolled to provide multiple types of services that could be leveraged. For example, providers who are homemaker and respite providers.

Continuity

- Provider continuity across programs creates continuity for caregivers.
- Data shows there is provider *overlap between programs*. Approximately 2/3rds of contracted OAA providers are also enrolled to provide the same services for EW/AC.

Health Equity Considerations

- Shifting Age Demographic number of Minnesotans ages 65 and over who desire to age in place, who may or may not have a family caregiver with varying degrees of support.
- **Increasingly Diverse Population** number of Minnesotans, including older adults, who identify as BIPOC (Black, Indigenous, and People of Color) and American Indian.
- **Direct Service Workforce Shortage** –across a critical workforce that largely comprises women and BIPOC.
- Future State of Person-Level Data Collection and Reporting data across programs to measure HCBS system performance and disparities.

Project Recommendations for MN DHS

HCBS Network Navigation and Service Alignment

- Improve HCBS Network Navigation
- Alignment of Caregiver Terms, Services, and Resources

Enhanced Caregiver Support through Strengthened Identification of Needs and Caregiver Support Planning

- Increase referrals to caregiver consultants across programs
- Identified caregivers across programs will have individualized attention and focus
- Supporting deeper expertise to focus on caregiver needs

Statewide Caregiver Resource Platform and Measurement Strategy

- Make a statewide resource platform available to caregivers across programs
- Implement a Statewide Caregiver Support Measurement Strategy



Thank you!

Miriam Hirman

miriam.hirman@state.mn.us

Susan McGeehan

smcgeehan@healthmanagement.com