

Medicaid Managed Care and Managed Long-Term Services and Supports:

Trends and Policy Considerations

Presented to the HCBS Conference: Medicaid 101 Intensive By Patti Killingsworth, Chief Strategy Officer August 28, 2023





### Introduction



#### Patti Killingsworth

- Chief Strategy Officer, CareBridge Health
- Lifelong family caregiver
- 25 years of Medicaid experience in MLTSS, value-based LTSS, dual eligible initiatives
- Long-standing TennCare Chief of LTSS at TennCare
- Newly appointed Commissioner, Medicaid and CHIP Payment and Access Commission





# Medicaid Managed Care Delivery Models

### **CAPITATED MANAGED CARE**

is the primary delivery system by which states deliver services to Medicaid enrollees




 Comprehensive-risk based managed care



**Other Managed Care Models:** 

Primary care case management (PCCM)





A capitation fee—a fixed amount of money per person (per member per month or PMPM) is paid in advance for the delivery of needed services.

States contract with managed care plans to cover Medicaid-covered services for their Medicaid enrollees. Plans are paid a capitation fee to cover a defined set of services. The plans are at financial risk if spending on benefits and administration exceed payments.

A primary care provider is paid a monthly case management fee to manage and coordinate basic medical care. The PCP is paid on a FFS basis and is generally not at financial risk.

States contract with an entity to manage certain benefits (e.g., behavioral health, dental) or to provide services for a particular subpopulation.







### Why Managed Care in Medicaid?

- Strengthen and improve primary, preventative care
- Reduce unnecessary utilization of higher cost care, settings (right care, right place)
- Improve access (right time)
- Improve coordination of care, management of chronic conditions
- Measure and improve health outcomes
- Cost efficiency, budget predictability

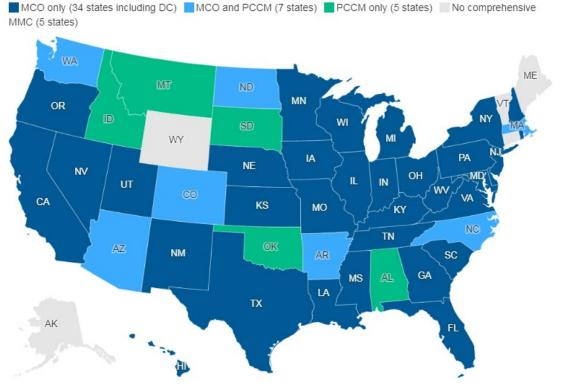
### More recently...

- Address social determinants of health (SDOH)
- Reduce health disparities, improve health equity
- Support eligibility redetermination (ensure continuity of coverage)
- Address systemic health issues, crises—e.g., opioid epidemic, COVID-19 pandemic





# Trends in Medicaid Managed Care Delivery



As of July 2022, 41 states used capitated managed care models to deliver services in Medicaid

NOTE: ID's Medicaid-Medicare Coordinated Plan has been recategorized by CMS as an MCO but is not counted here as such since it is secondary to Medicare. Publicly available data used to verify status of states that did not respond to the 2022 survey (AR and GA). DC is included in count of states with MCO only. CT and SC use PCCMs but are not counted here as such.

SOURCE: Annual KFF survey of state Medicaid officials conducted by Health Management Associates, October 2022 • PNG

Source: 10 Things to Know About Medicaid Managed Care | KFF



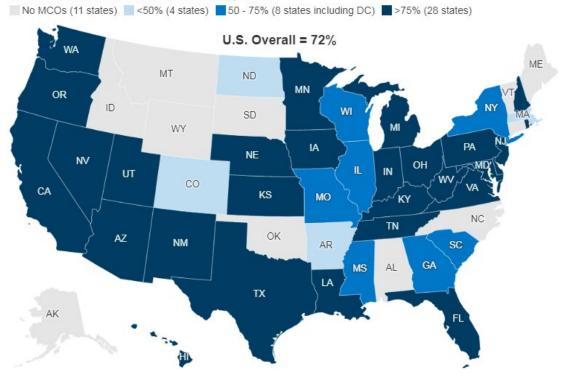
KFF





## Trends in Medicaid Managed Care Enrollment

Share of Medicaid beneficiaries in MCOs as of July 1, 2020:



In most states with comprehensive MCOs, at least 75% of beneficiaries are enrolled in one

NOTE: ID's Medicaid-Medicare Coordinated Plan has been recategorized by CMS as an MCO but is not counted here as such since it is secondary to Medicare. DC is included in the count of states with 50 - 75% of Medicaid beneficiaries in MCOs. MA's share of Medicaid beneficiaries enrolled in comprehensive MCOs includes individuals enrolled in comprehensive managed care plans and in "Partnership" Accountable Care Organizations (ACOs) (known as ACO Model A), which are fully capitated and linked to a health plan. Primary Care ACOs (referred to as ACO Model B) are not included as they are not capitated.



Source: 10 Things to Know About Medicaid Managed Care | KFF









### Trends in Medicaid Managed Care Enrollment

As of July 2020, 57 million Medicaid enrollees are enrolled in comprehensive risk-based MCOs



72%

Children and non-disabled adults most likely to be enrolled

# Over time, states have expanded managed care to:

- Add populations
  - + Aged, blind, and disabled eligibility groups
  - + ACA expansion populations
  - + Children receiving SSI or with special health care needs
  - + People with I/DD
- Carve-in additional services
  - + Behavioral health
  - + Pharmacy, dental benefits
  - Long-term services and supports

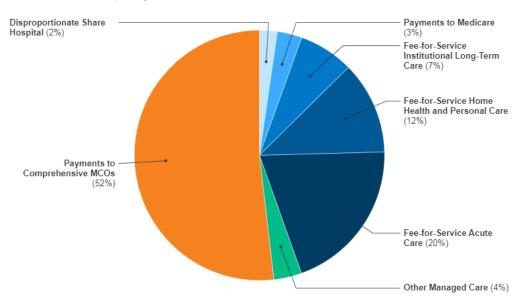






## Trends in Medicaid Managed Care Expenditures

FY 2021 Total Medicaid Spending: \$728 Billion



NOTE: "Other Managed Care" includes payments to prepaid health plans (PHPs), primary care case management (PCCMs), programs of all-inclusive care for the elderty (PACEs) as well as premiums and coinsurance paid toward employer group insurance plans and premiums paid for other insurance or remedial care. Managed care prescription drug spending is included in "Payments to Comprehensive MCOs". "Fee-for-Service Acute Care" includes spending for inpatient hospital services, physician, lab and x-ray services, outpatient services, prescription drugs, and other services. "Fee-for-Service Institutional Long-Term Care" includes spending on nursing facilities, intermediate care facilities for individuals with intellectual disabilities, and mental health facilities. Data exclude administrative spending, adjustments, and payments to the territories. Spending is for FY 2021, which refers to the Federal Fiscal Year period of October 1, 2020 through September 30, 2021. Total Medicaid spending may not match other sources due to timing of data download.

SOURCE: KFF analysis of Urban Institute estimates based on FY 2021 data from the CMS-64, prepared for the KFF Program on Medicaid and the Uninsured. • PNG

Source: 10 Things to Know About Medicaid Managed Care | KFF

In FY 2021, payments to comprehensive risk-based MCOs accounted for over half of Medicaid spending

- Up 3% from previous fiscal year
- Expected to increase as higher cost populations and benefits (LTSS) are included in managed care

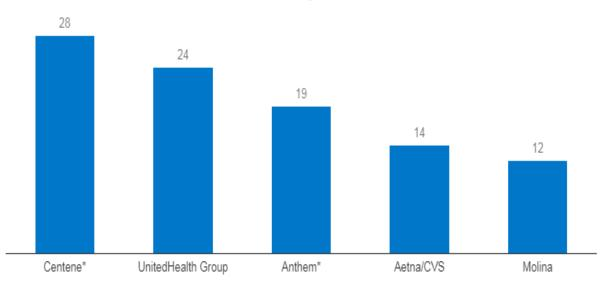






## Trends in Medicaid Managed Care Companies

Number of states in which firm offers Medicaid MCOs as of July 1, 2020:



Five health plan firms have a wide geographic reach in Medicaid, each with health plans in 12 or more of the 40 managed care states

NOTE: A parent firm is a firm that owns Medicaid MCOs that provide comprehensive services to Medicaid beneficiaries in two or more states. Aetna was acquired by CVS Health in November 2018 and is therefore referred to as "Aetna/CVS." WellCare was acquired by Centene in January 2020. Anthem changed its name to Elevance Health in 2022.



Source: 10 Things to Know About Medicaid Managed Care | KFF



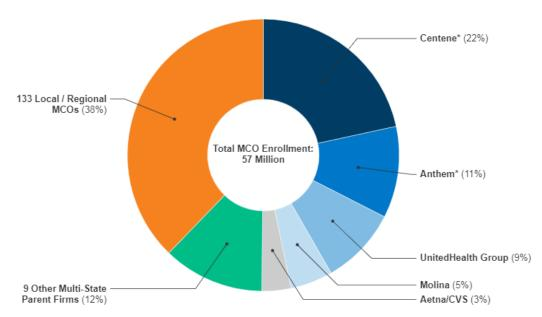






## Trends in Medicaid Managed Care Companies

Share of total comprehensive Medicaid MCO enrollment as of July 1, 2020:



NOTE: Data are as of July 1, 2020. A parent firm is a firm that owns Medicaid MCOs that provide comprehensive services to Medicaid beneficiaries in two or more states. Aetna was acquired by CVS Health in November 2018 and is therefore referred to as "Aetna/CVS." WellCare was acquired by Centene in January 2020. Anthem changed its name to Elevance Health in 2022.

SOURCE: KFF analysis of Medicaid Managed Care Enrollment Reports, Centers for Medicare and Medicaid Services, U.S. Department of Health and Human Services, 2022. \* PNG

Source: 10 Things to Know About Medicaid Managed Care | KFF

In the 40
managed care
states, those five
Fortune 500
firms have half
of the Medicaid
managed care
market

 States contracted with a total of 285 Medicaid health plans as of July 2020

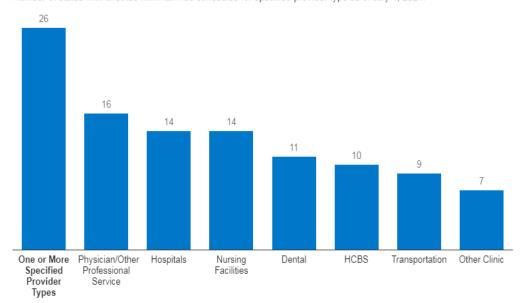






# Trends in Medicaid Managed Care Provider Payments

Number of states with directed minimum fee schedules for specified provider type as of July 1, 2021:



NOTE: Data are among 40 states with MCOs and/or pre-paid health plans (PHPs). HCBS = Home and Community Based Services. DE, MN, NM, and RI did not respond to the 2021 survey.

SOURCE: KFF survey of Medicaid officials in 50 states and DC conducted by HMA, October 2021. \* PNG

**KFF** 

Source: 10 Things to Know About Medicaid Managed Care | KFF

While MCOs generally have broad discretion in setting provider payments, about two-thirds of managed care states have a directed minimum fee schedule for one or more provider types







## Trends in Medicaid Managed Care Incentives

States Are Implementing an Array of Financial Incentives Within MCO Contracts and Linking These Incentives to a Variety of Performance Measure Focus Areas.

#### Any Financial Quality Incentive States with at least one financial quality incentive linked to a specified performance area Specified Financial Quality Incentive Performance Areas Mental Health Chronic Disease Management Perinatal/Birth Outcome 20 Substance Use Disorder Potentially Preventable Events Dental Health Disparities Nursing Facility Quality Member Satisfaction LTSS Rebalancing NOTE: Data are as of July 1, 2021. There were 37 responding MCO states. DE, MN, NM, and RI did not respond to the 2021 survey. KFF SOURCE: KFF survey of Medicaid officials in 50 states and DC conducted by HMA, October 2021. \* PNG

Over three quarters of managed care states use at least one financial incentive to promote quality of care as of July 2021

- Performance bonuses or penalties
- Capitation withholds
- Value-based statedirected payments

Source: 10 Things to Know About Medicaid Managed Care | KFF

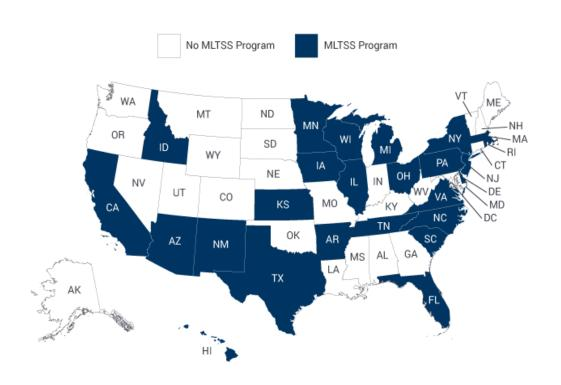






# Medicaid Managed Long-Term Services & Supports

# LTSS (HCBS and/or institutional) delivered through a managed care delivery model



Source: Managed long-term services and supports: MACPAC, based on analysis of ADvancing States, 2021

24 states operate MLTSS programs as of 2021, up from 8 states in 2004

#### **Medicaid only:**

- Comprehensive or integrated
- Limited benefit plans (standalone MLTSS)

# Integrated Medicaid/Medicare:

- Aligned D-SNP, HIDE or FIDE
- PACE







## Why Managed Care in Medicaid LTSS?

- Improve coordination of care (across the continuum of physical, behavioral, LTSS)
- Expand access to HCBS, reduce HCBS waiting lists
- Reduce unnecessary utilization of institutional care
- Measure and improve quality of life outcomes, improve member experience
- Cost efficiency, budget/program sustainability

### More recently...

- Promote employment, independence, inclusion
- Address social determinants of health (SDOH) that impact community living, e.g., affordable housing
- Address systemic challenges to community living, e.g., HCBS workforce shortage
- Advance innovation, delivery system transformation
- Increase system capacity for specialized populations (I/DD)
- Improve Nursing Facility quality
- Manage natural disasters and crisis events—e.g., COVID-19





## **Enrollment in MLTSS by Target Population**

- Seniors, persons with physical disabilities most likely to be enrolled in MLTSS on a mandatory basis, followed by persons with SMI or SED
- MLTSS enrollment impacted by dual eligibility only for SPMI/SED population
- Individuals with I/DD and medically fragile children most likely to be excluded from mandatory enrollment in MLTSS

# MLTSS Enrollment by Population (# of States), FY 2019 and 2020

|                  | Non-Dual Eligibles |                                  |                 |                            |                      |
|------------------|--------------------|----------------------------------|-----------------|----------------------------|----------------------|
|                  | Seniors            | Persons w/ Physical Disabilities | Persons w/ I/DD | Medically Fragile Children | Persons with SMI/SED |
| Always mandatory | 15                 | 15                               | 6               | 9                          | 13                   |
| Always voluntary | 3                  | 3                                | 5               | 1                          | 2                    |
| Varies           | 1                  | 2                                | 8               | 5                          | 5                    |
| Always excluded  | 6                  | 5                                | 6               | 10                         | 5                    |
|                  | Dual Eligibles     |                                  |                 |                            |                      |
| Always mandatory | 15                 | 15                               | 6               | 9                          | 17                   |
| Always voluntary | 3                  | 3                                | 5               | 1                          | 4                    |
| Varies           | 1                  | 2                                | 8               | 5                          | 2                    |
| Always excluded  | 6                  | 5                                | 6               | 10                         | 2                    |

Source: A View from the States: Key Medicaid Policy Changes

- Long-Term Services and Supports - 9357 | KFF







### Federal Authorities for MLTSS

1115
Demonstration
Waiver

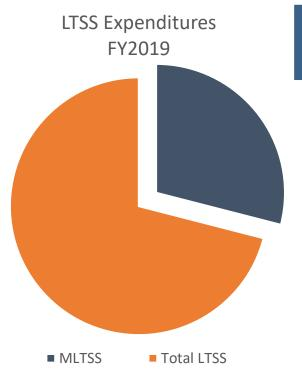
OR one of these combinations 1915(b) Waiver (in combination with) 1115 1932 State Plan Demonstration Authority Waiver (in combination with) (in combination with) 1915(c) Waiver





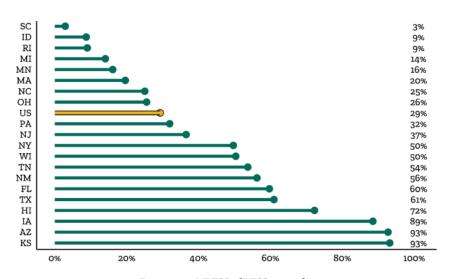


## MLTSS Expenditures



NOTE: MLTSS programs in Arkansas, California, Delaware, Illinois, and Virginia were not able to report and are excluded from total MLTSS expenditures for FY 2019.

- 29% of all LTSS spending was MLTSS
- Varies significantly by state



Percentage MLTSS of LTSS expenditures

Source: Murray, Caitlin, Alena Tourtellotte, Debra Lipson, and Andrea Wysocki. "Medicaid Long Term Services and Supports Annual Expenditures Report: Federal Fiscal Year 2019." Chicago, IL: Mathematica, December 9, 2021

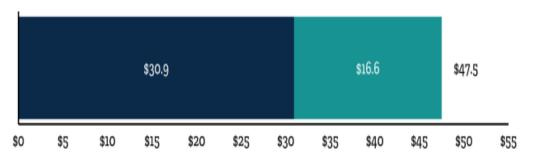






### Rebalancing in MLTSS

Medicaid HCBS and institutional MLTSS expenditures, in billions, FY 2019



Expenditures in billions



Source: Murray, Caitlin, Alena Tourtellotte, Debra Lipson, and Andrea Wysocki. "Medicaid Long Term Services and Supports Annual Expenditures Report: Federal Fiscal Year 2019." Chicago, IL: Mathematica, December 9, 2021

NOTE: MLTSS programs in Arkansas, California, Delaware, Illinois, and Virginia were not able to report and are excluded from total MLTSS expenditures for FY 2019.

- 65% HCBS,35% Institutional
- Compared to 58.6% HCBS across all LTSS delivery models
- HCBS expenditures for 3
   states—NY, TX, PA—
   accounted for 60% of
   MLTSS HCBS expenditures
- Institutional expenditures for 3 states—FL, TX, NY accounted for 50% of total MLTSS institutional expenditures







# Policies to Support Rebalancing in MLTSS

- Carve-in institutional as well as HCBS benefits (not time limited)
- Blended capitation payment for nursing facility and HCBS
- Pay for Performance programs that incent HCBS increased, decreased NF utilization
- Money Follows the Person programs
- Community transition allowance
- Streamline eligibility determination for HCBS
- Modify HCBS post-eligibility policies to maintain community personal needs allowance 90 days upon NF admission
- At=risk level of care eligibility for HCBS, "pre-Medicaid" (i.e., Medicaid diversion) services
- Aligned enrollment in Integrated Medicare/Medicare programs, with fully coordinated benefits

### **Leverage MCO contract to require:**

- Nursing Facility diversion programs that target populations most at risk
- Nursing Facility transition programs including requirements, timelines, and reporting for mandatory transition screening, planning, implementation
- Engagement in hospital discharge planning
- Training for Service Coordinators, hospital discharge planners, and providers
- Dedicated housing leadership, requirements, including housing transition and tenancy sustaining support; encourage innovation and investment in housing & related supports
- Notification and discharge planning models to support care transitions based on realtime admission notifications







## **D-SNP Integrated Care Models**

# Coordination-Only D-SNPs

- Must meet minimum CMS requirements for D-SNPs
- Must notify state
   Medicaid agency or
   its designee of
   hospital and SNF
   admissions for at
   least one
   designated group
   of "high-risk," full benefit dually
   eligible (FBDE)
   enrollees

CAREBRIDGE

### **Highly Integrated D-SNPs**

- Must cover Medicaid behavioral health benefits, LTSS, or both
- Contract for coverage of Medicaid benefits may be with the D-SNP, the D-SNP's parent company, or another entity owned and controlled by the D-SNP's parent company
- In 2025, a HIDE SNP's
   capitated contract with the
   state Medicaid agency
   must cover the entire
   service area of the D-SNP

For more information, see Weir Lakhmani, E. "Definitions of Different Medicare Advantage Dual Eligible Special Needs Plan (D-SNP) Types in 2023 and 2025." Integrated Care Resource Center. December 2022. Available at: https://www.integratedcareresourcecenter.com/resource/definitions-different-medicare-advantage-dual-eligiblespecial-needs-plan-d-snp-types

#### **Fully Integrated D-SNPs**

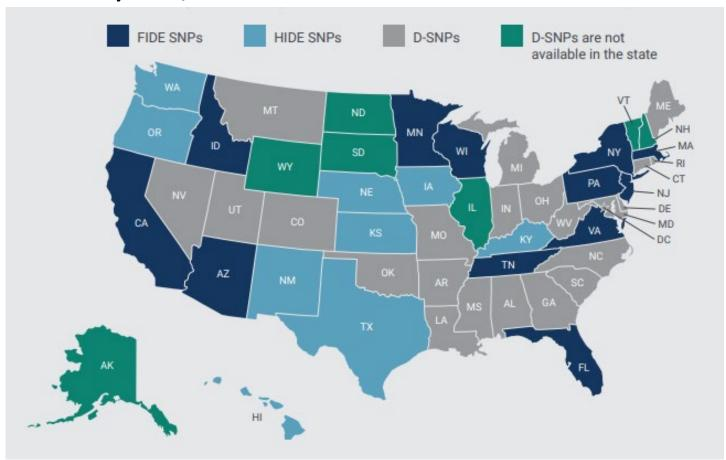
- Must cover Medicaid primary and acute care services and LTSS, including at least 180 days of NF coverage
- Must use specialized care management and network methods to coordinate care for high-risk beneficiaries
- Entity contracted to cover
   Medicaid benefits must be
   same legal entity that holds
   D-SNP contract with CMS
- In 2025, must operate with exclusively aligned enrollment and cover additional Medicaid benefits AND capitated contract with the state Medicaid agency must also cover the entire service area of the D-SNP





# How Integrated D-SNP Models Vary By State

# Most Highly Integrated Type of Dual Eligible Special Needs Plan Available by State, 2021



Source: Chapter 6 Improving Integration for Dually Eligible Beneficiaries Strategies for State Contracts with Dual Eligible Special (macpac.gov)

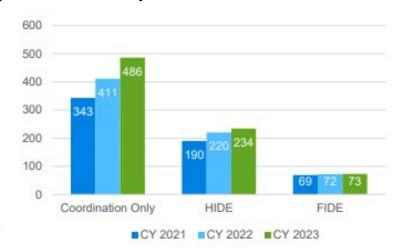






## **D-SNP Integration and Enrollment**

# Number of D-SNPs by Integration Status (CY 2021-2023)

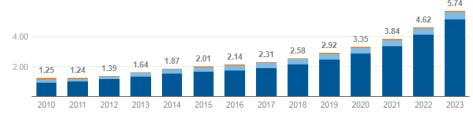


Source: 4-7-23 Key-insights-into-2023-Medicare-Advantage-D-SNP-landscape.pdf

- Number of D-SNPs is increasing, but primary growth is in coordination only models
- Enrollment in D-SNPs is also increasing, but that does not necessarily mean integrated care

Number of Beneficiaries in Special Needs Plans, 2010-2023 In millions





NOTE: Numbers may not sum to the total due to rounding.

SOURCE: KFF analysis of CMS Medicare Advantage Enrollment Files, 2010-2023. • PNG

Medicare Advantage in 2023: Enrollment Update and Key Trends | KFF







**KFF** 

## Leveraging D-SNPs to Achieve Integrated Care Goals

### All states can use these strategies:

- Limit D-SNP enrollment to full-benefit dually eligible beneficiaries or establish separate plan benefit packages for full- and partialbenefit dually eligible beneficiaries
- Contract directly with D-SNPs to cover some/all Medicaid benefits (e.g., LTSS, behavioral health)
- Require D-SNPs to use specific or enhanced care coordination methods
- Require D-SNPs to send data or reports to the state for oversight purposes
- Require state review of D-SNP Model of Care
- Require state review of D-SNP materials related to delivery of Medicaid benefits
- Partner with D-SNPs to develop supplemental benefit packages that complement Medicaid benefits

# States with Medicaid managed care can use these strategies:

- Selectively contract with D-SNPs or Medicaid managed care plans that offer aligned plans
- Require complete service area alignment
- Require D-SNPs to operate with exclusively aligned enrollment
- Allow or require D-SNPs to use default enrollment
- Automatically assign D-SNP enrollees to Medicaid plans under the same parent organization
- Incorporate Medicaid quality improvement priorities into the D-SNP contract
- Automate Medicaid crossover claims payment processes for payment of Medicare cost sharing








## Leveraging D-SNPs to Achieve Policy Goals

#### **Model of Care**

- D-SNPs must use a Model of Care (MOC) approved by the National Committee for Quality Assurance (NCQA) to "assure an effective care management structure"
- MOC is a stand-alone document developed by the D-SNP, apart from contracts the D-SNP is required to hold with CMS and SMA

#### **MOC Elements**



### **MOC Opportunities for States:**

- Require D-SNPs to implement state-specific provisions aimed at better coordinating Medicare and Medicaid services
  - Specify certain care coordination requirements within the SMAC
  - Specify in the SMAC that the D-SNP(s) must include certain content within their MOC(s)
- State is responsible for reviewing how the D-SNP addresses its requirements (NCQA only evaluates the Medicare-required elements)
- State will need to develop and communicate a process by which D-SNPs submit their MOCs to the state for review and the approach used to evaluate MOCs





**CAREBRIDGE** 

Source: Leveraging Dual Eligible Special Needs Plan (D-SNP) Models of Care to Enhance Enrollee Care Coordination **Integrated Care Resource Center** 





# Examples of MOC Requirements in Key Areas

#### **Health Risk Assessments**

- Integrate Medicaid assessment tools or questions with the D-SNP HRA
- Include Medicaid managed care plan or community agency representatives in assessment process
- Specify HRA timeframes, modalities (e.g., inperson) for HRAs

#### **Care Planning and Management**

- Train CM staff about state Medicaid benefits, systems, community support for social needs
- Incorporate Medicaid services and supports into the care plan
- Involve family members or key LTSS, behavioral health and other Medicaid providers in the interdisciplinary care team
- Require D-SNPs to subcontract or collaborate with other entities for portions of their care management responsibility
- Specify care manager contact frequency and/or care manager caseload requirements

#### **Managing Care Transitions**

- Require D-SNPs to develop written protocols for how they will support enrollees as they transition from one setting to another
- Require D-SNPs to communicate/collaborate with Medicaid care management entities during enrollees' care transitions

#### IT, Data, and Reporting

- Require sharing of care plan information with specific LTSS, behavioral health and other key Medicaid providers or Medicaid managed care plans
- Require issuing real-time notifications of emergency room visits and hospital inpatient stays
- Require interaction with state databases to exchange service use information with other entities
- Require submission of care management data or reports to the state



CAREBRIDGE





# **Exciting Opportunities in MLTSS**







### **Contact Information**



**Patti Killingsworth**Chief Strategy Officer
CareBridge Health

CareBridgeHealth.com

 $\underline{Patti.Killingsworth@CareBridgeHealth.com}$ 

