

Note: Children and adults with disabilities as their basis for eligibility are included in the category of persons with disabilities. ** Expansion adults = Adults made newly eligible for Medicaid under the Affordable Care Act beginning in 2014. Note: These categories are not mutually exclusive or exhaustive.

If you would like more information about the Medicaid and CHIP programs and their beneficiaries, please see the following additional resources:

22%

20%

14%

11%

10%

7%

4%

Arthritis

Asthma

Asthma

Autism

ADHD or ADD

Learning disability

Other developmental delay

Children (Ages 0-17, non-institutionalized)

- The 2020 Medicaid and CHIP Beneficiary Profile provides an overview of the characteristics, health status, access, utilization, expenditures, and experience of the beneficiaries served by Medicaid and CHIP. It is available at: <u>https://www.medicaid.gov/medicaid/quality-of-care/index.html</u>
- CMS developed the **Medicaid and CHIP Scorecard** to increase public transparency and accountability about the programs' administration and outcomes. It is available at: https://www.medicaid.gov/state-overviews/scorecard/index.html

HEALTH CARE UTILIZATION

Getting Needed Care, 2020⁶



Percentage of Survey Respondents Who Selected 'Always'

Getting Needed Care Composite

Child Medicaid	61 %	
Adult Medicaid	55 %	

Easy to get necessary care, tests, or treatment

Child Medicaid	68%	
Adult Medicaid	58 %	

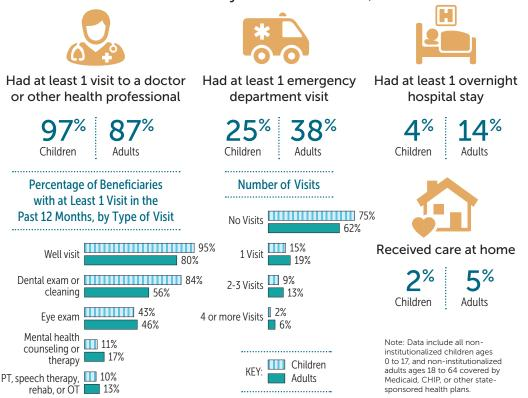
Got appointment with specialists as soon as needed

Child Medicaid	55 %
Adult Medicaid	52 %

Note: "Getting Needed Care Composite" combines responses of the two other questions in this section, which are shown below it.

DUALLY ELIGIBLE BENEFICIARIES

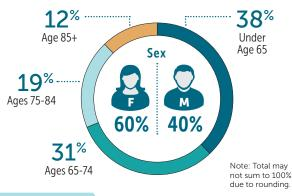




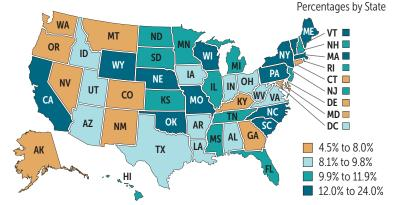
Fast fact: Dually eligible individuals are enrolled in Medicare and Medicaid. About 71% (7,888,961) receive full benefits, and the remaining 29% (3,249,121) receive partial benefits. Full-benefit dually eligible individuals are Medicare beneficiaries who qualify for the full package of Medicaid benefits. They often separately qualify for assistance with Medicare premiums and cost sharing through the Medicare Savings Programs (MSPs). Partial-benefit dually eligible individuals are enrolled only in Medicare and an MSP. The exhibits below include only those beneficiaries with full Medicaid benefits.

Note: The total, national number of all dually eligible beneficiaries does not equal the sum of the number of full benefit and partial benefit beneficiaries. The national total includes values that have been suppressed at the countylevel for privacy reasons, and cannot be broken out by full or partial benefit status.

Demographic Characteristics of Dually Eligible Beneficiaries, 2019¹



Percentage of Medicaid Beneficiaries who are Dually Eligible for Medicare and Medicaid, 2020¹



DATA SOURCES

- 1. Based on Centers for Medicare & Medicaid Services (CMS) administrative data
- 2. Based on National Center for Health Statistics data
- 3. Based on U.S. Census data.
- Based on CMS administrative data and U.S. Census data.
 Based on Mathematica analysis of National Health Interview Suprey distances
- 5. Based on Mathematica analysis of National Health Interview Survey data.
- 6. Based on Agency for Healthcare Research and Quality analysis of Consumer Assessment of Healthcare Providers and Systems (CAHPS) Health Plan Survey data.

Suggested Citation: Center for Medicaid and CHIP Services, Division of Quality and Health Outcomes. 2020 Medicaid and CHIP Beneficiaries at a Glance. Centers for Medicare & Medicaid Services. Baltimore, MD. Released August 2021.